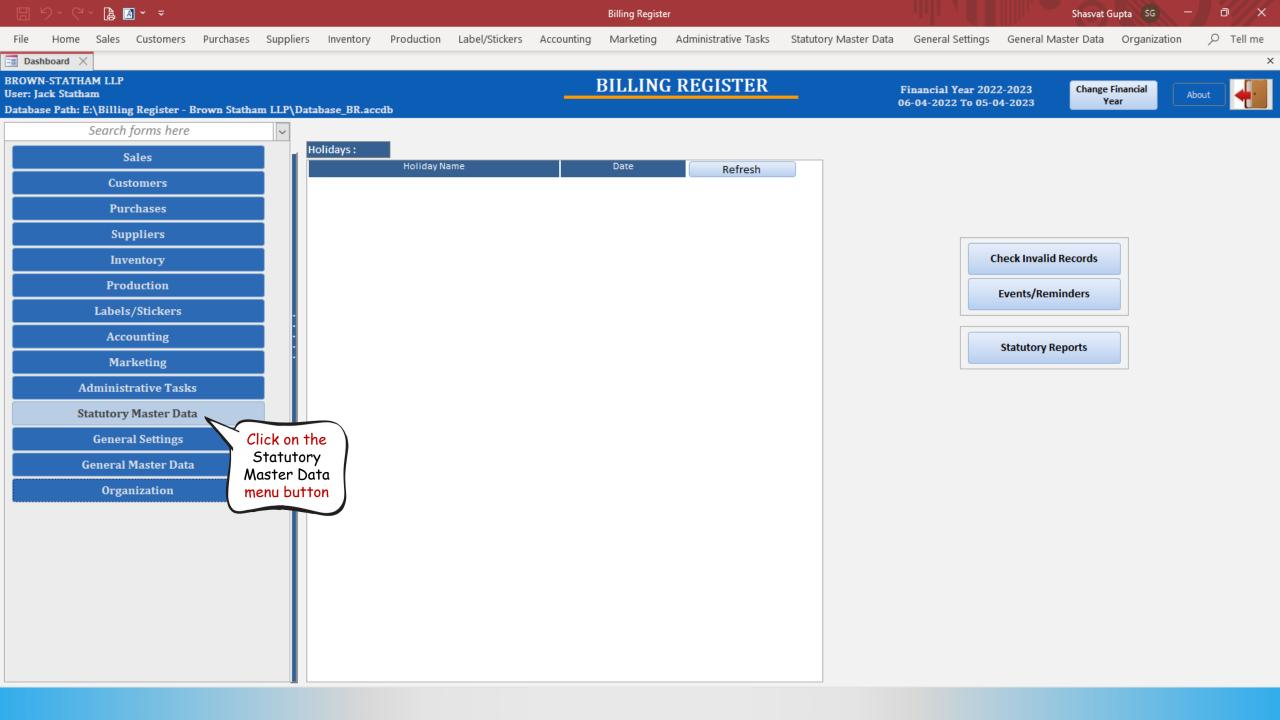
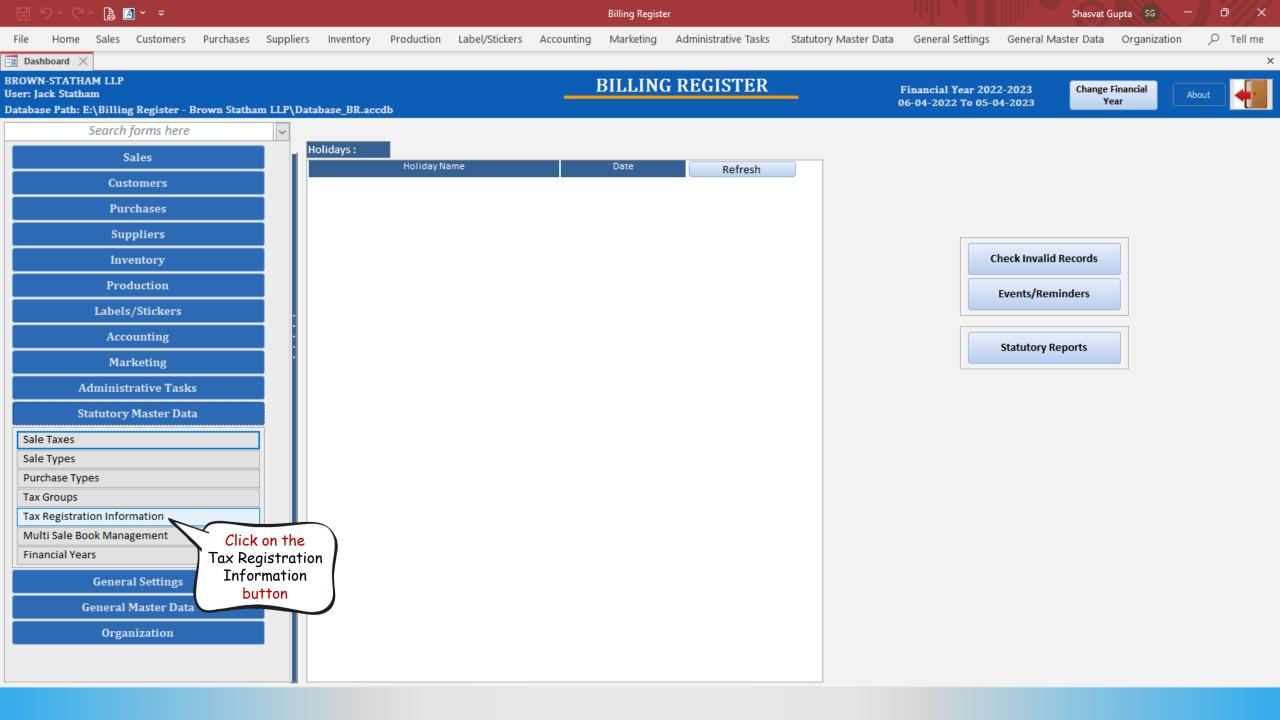


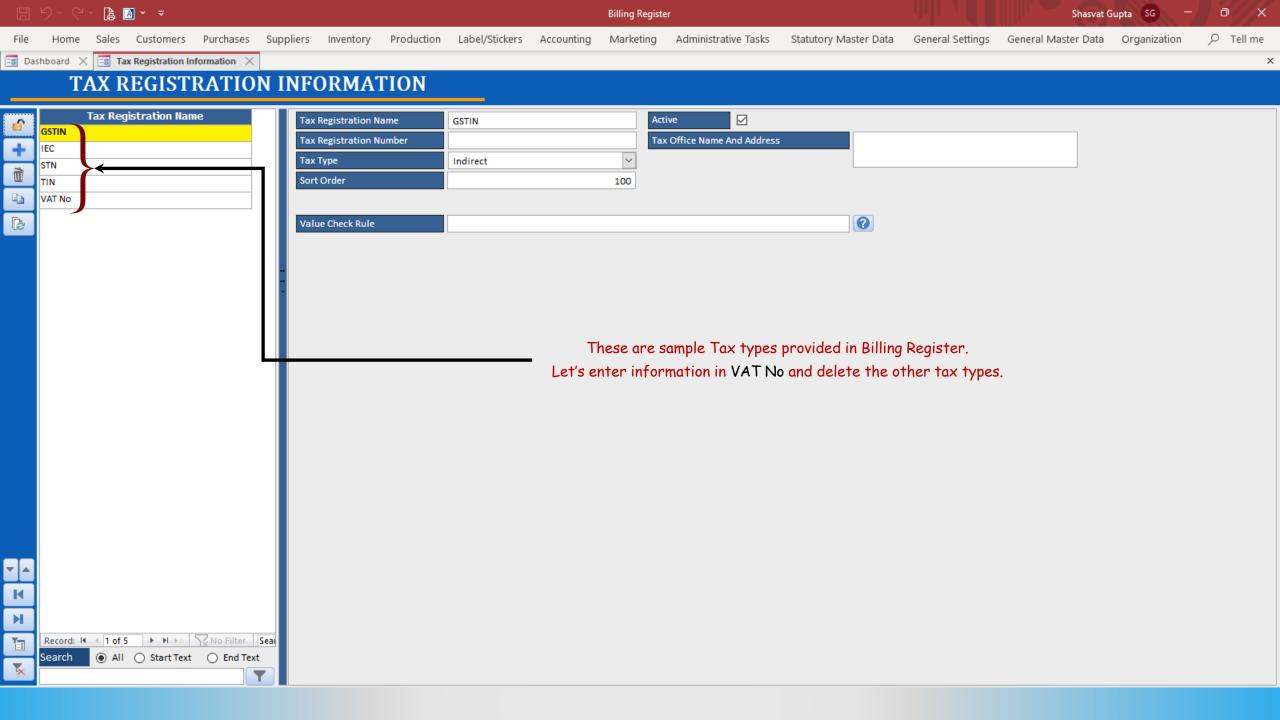
## **STEPS**

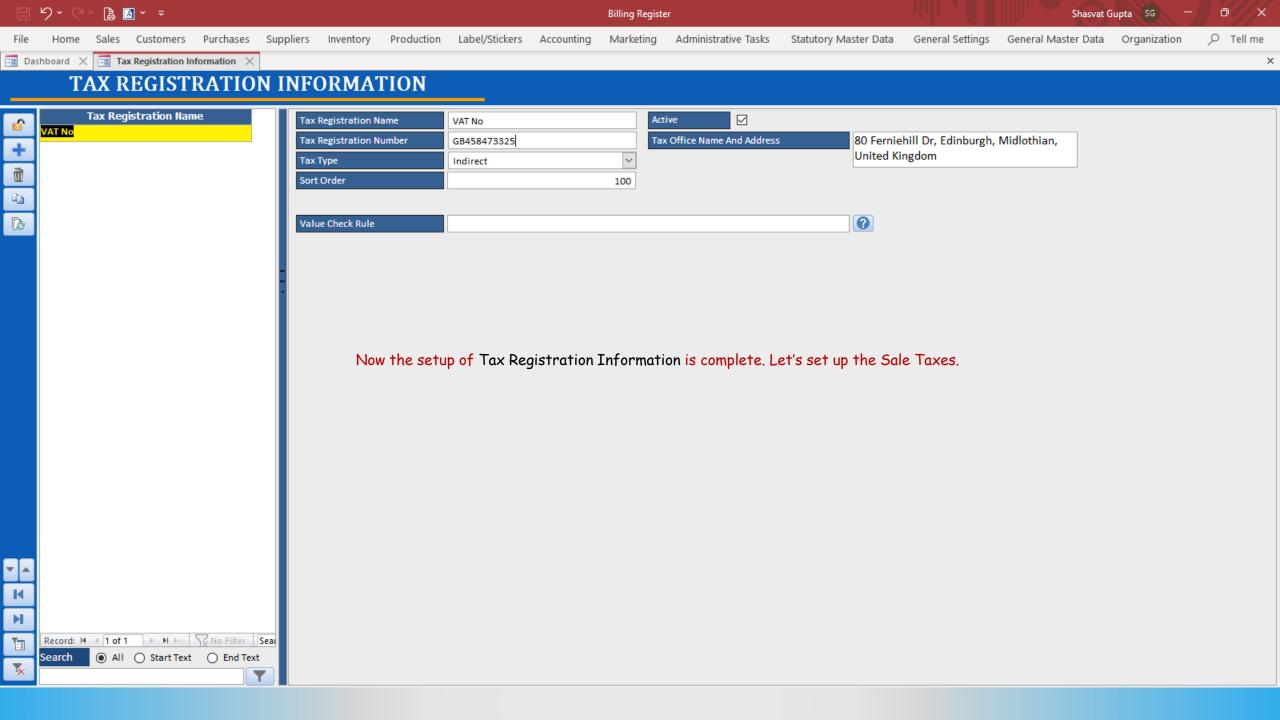
Step 1: Set up Tax Registration Information
Step 2: Set Up Sale Taxes
Step 3: Set Up Sale Types

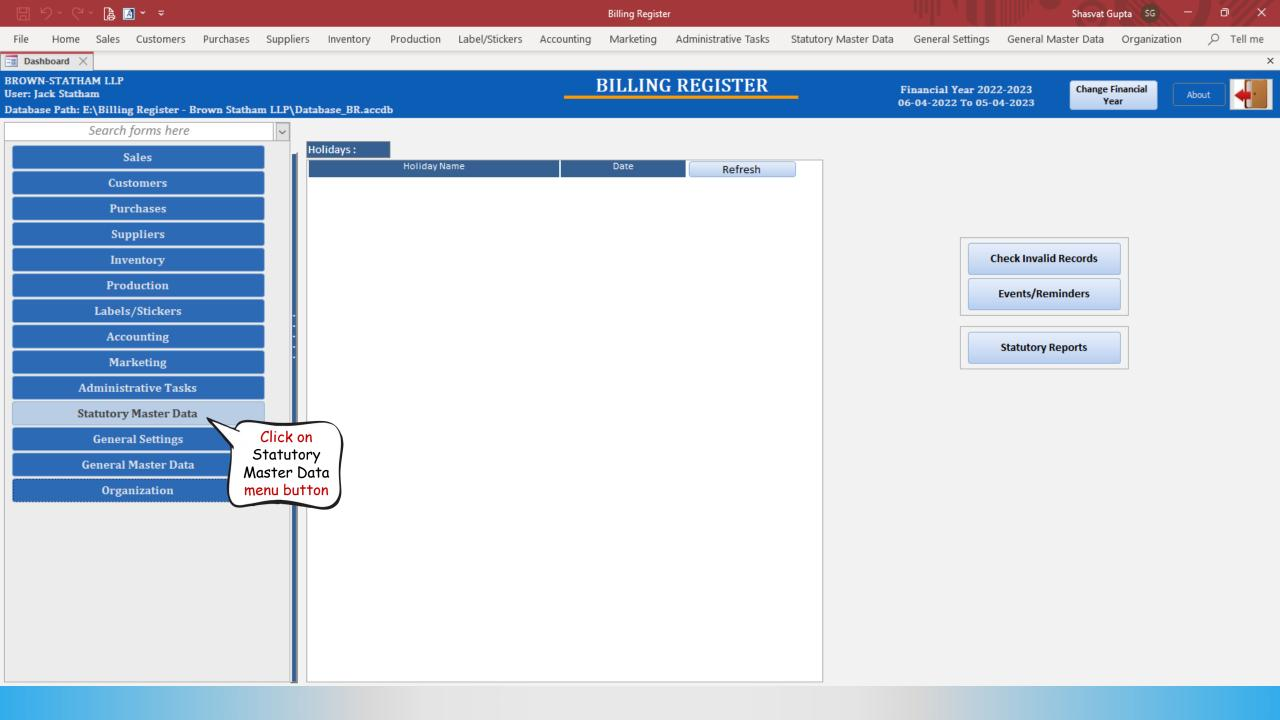


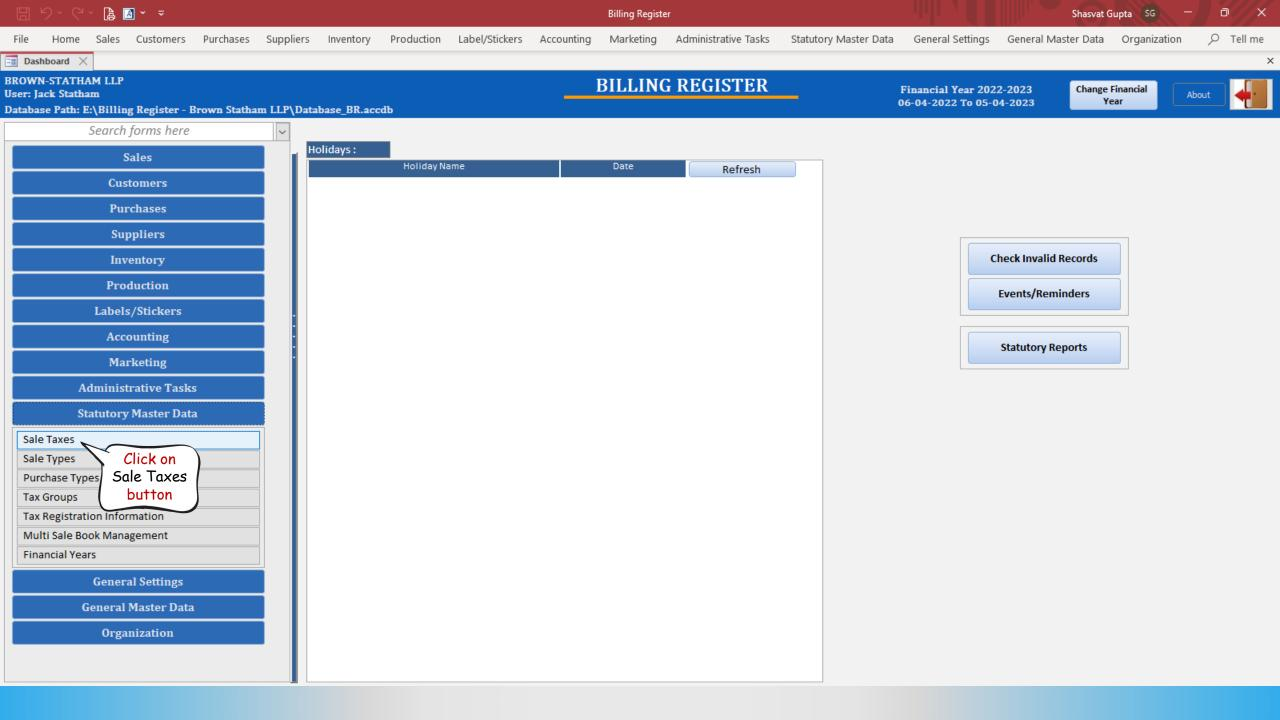


	り、 C、 🖪	A 👻 🗢									Billing Regist	ter				Shasvat	Gupta SG —	a x
File	Home Sale	s Customers	Purchases	Suppl	iers Ir	nventory	Produ	ction l	.abel/Stickers	Accounting	Marketing	Administrative Tasks	Statutory Ma	aster Data	General Settings	General Master Data	Organization	𝒫 Tell me
== Das	shboard 🗙 🔳	Tax Registration I	nformation $ imes$															×
	TAX REGISTRATION INFORMATION																	
	Tax R	egistration Nai	me		Tax Reg	istration I	Name	G	STIN		Ad	tive 🔽						
+	Click her	e			Tax Reg	istration I	Number					x Office Name And Address	5					
ñ	🛐 to Unloc	k 📃 📃			Тах Тур			In	direct		~							
	the form	n )			Sort Ord	ler					100							
ß					Value C	heck Rule								0				
_																		
				-														
				·														
▼ ▲																		
к																		
ы																		
-	Record: I4 4 1 c																	
×	Search 💿 A	II 🔘 Start Text																

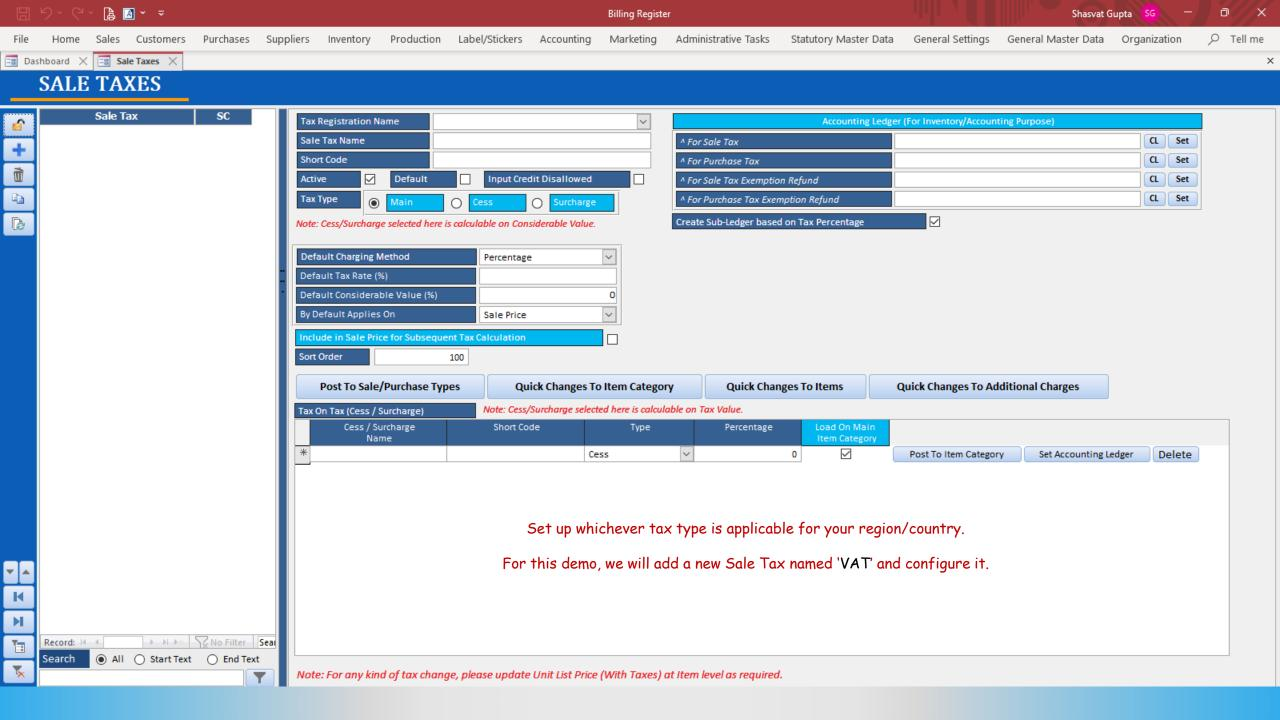


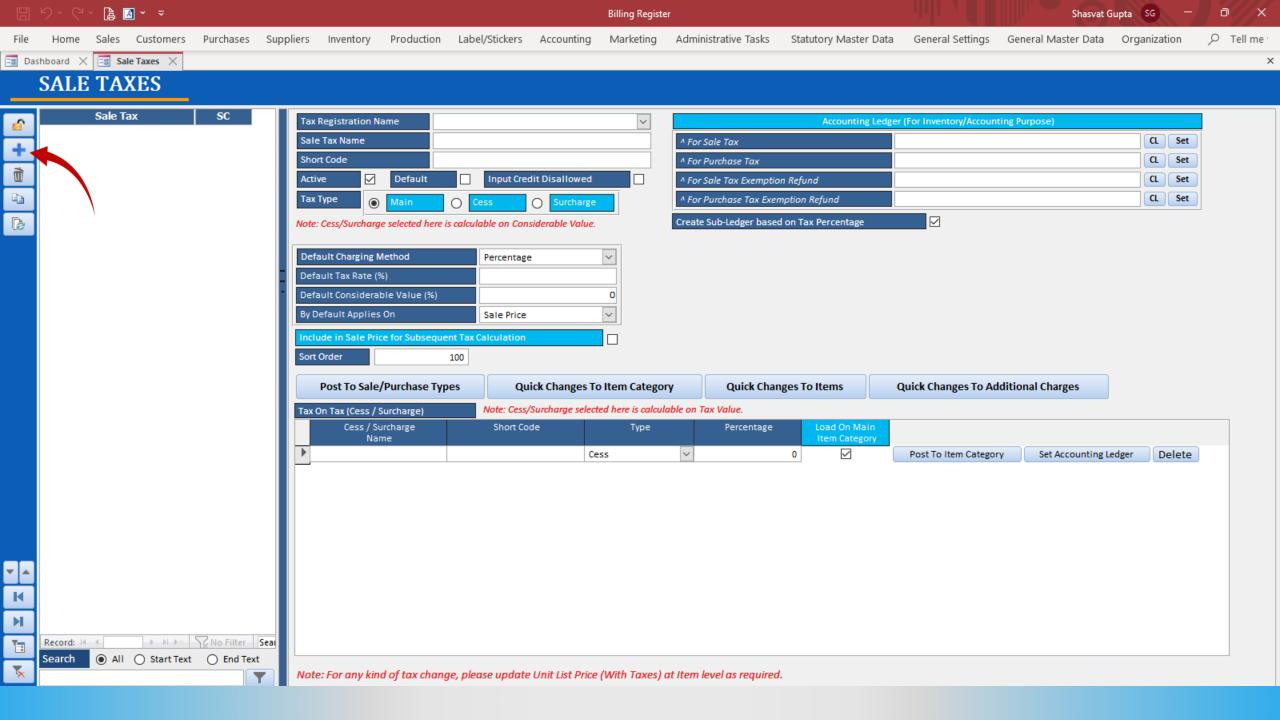






		· 👍 🖪 ~ 👻			Billing Register								Shasvat Gupta SG — Č			
File	Home	Sales Customers	Purchases	Suppliers	Inventory	Production	Label/Stickers	Accounting	Marketing	Administrative Tasks	Statutory Maste	er Data General Setting	s General Master Data	Organizati	on 🔎 Tell me	
		📑 Sale Taxes 🛛														
	SALE	TAXES														
		Sale Tax	SC	Tax	Registration Na	ame			~		Accountin	ng Ledger (For Inventory/Acc	ger (For Inventory/Accounting Purpose)			
+	Click	here		Sale	a Tax Name					^ For Sale Tax				α		
Ì	to Ur				rt Code	Defeult		edit Disallowed		^ For Purchase Tax				<u>а</u>		
	the f	form		Acti Tax	ve 🗹 Type 💿	Default Main	Cess	O Surcharg		<ul> <li>For Sale Tax Exemp</li> <li>For Purchase Tax Ex</li> </ul>				(u)		
B							is calculable on Co			Create Sub-Ledger ba		e 🗹				
					ault Charging N ault Tax Rate (%		Percenta	ge	~							
					ult Considerat				0							
				By D	efault Applies	On	Sale Price	2	$\sim$							
					Include in Sale Price for Subsequent Tax Calculation											
					Sort Order 100											
					Post To Sale/				To Item Catego		anges To Items	Quick Changes To	Additional Charges			
				Tax	On Tax (Cess / S Cess / Su		Note: Ces. Short C		cted here is calcu Type	Ilable on Tax Value. Percentag	e Load On M	ain				
					Nan						Item Categ	gory				
•																
к																
н																
13	Record: 14		No Filter													
5	Search	All O Start Text			: For any kind	d of tax chan	ge, please updat	e Unit List Pric	e (With Taxes)	at Item level as requir	ed.					





🔺 👻 🔻 **Billing Register** Shasvat Gupta SG ♀ Tell me Home Sales Customers Purchases Suppliers Inventory Production Label/Stickers Accounting Marketing Administrative Tasks Statutory Master Data General Settings General Master Data Organization File 📲 Sale Taxes 🛛 🛛 × Dashboard 🗙 SALE TAXES Sale Tax SC  $\sim$ 6 **Tax Registration Name** Accounting Ledger (For Inventory/Accounting Purpose) 🔳 Add Sale Tax Х CL Set Sale Tax Name + Short Code CL Set **ADD SALE TAX** Ť  $\checkmark$ Default CL Set Active Đ Tax Registration Name  $\sim$ CL Set Tax Type ۲ Sale Tax Name ß Note: Cess/Surcharge selected here tage Short Code Input Credit Disallowed **Default Charging Method**  $\sim$ Default Tax Rate (%) **Default Charging Method** Percentage Default Considerable Value (%) Default Tax Rate (%) By Default Applies On 100 Default Considerable Value (%)  $\sim$ nclude in Sale Price for Subseq Sale Price By Default Applies On Sort Order Post tax value into existing Item Categories/Items Post tax value into existing Additional Charges Post To Sale/Purchase Typ **Quick Changes To Additional Charges** Applicable for Sale/Purchase Types Tax On Tax (Cess / Surcharge) Sale/Purchase Type >Select Cess / Surcharge • Cash Sale to Business Name  $\checkmark$ Cash Sale to Consumer Post To Item Category Set Accounting Ledger Delete Credit Sale to Business Credit Sale to Consumer • Add Cancel ▼ ▲ K Ы

Note: For any kind of tax change, please update Unit List Price (With Taxes) at Item level as required.

▶ ▶ ▶ ★ Sear

T

● All ○ Start Text ○ End Text

1

\*

Record: 14 4

Search

 Billing Register
 Billing Register
 Shasvat Gupta
 SG
 O
 X

 File
 Home
 Sales
 Customers
 Purchases
 Suppliers
 Inventory
 Production
 Label/Stickers
 Accounting
 Marketing
 Administrative Tasks
 Statutory Master Data
 General Master Data
 Organization
 O
 Tell me

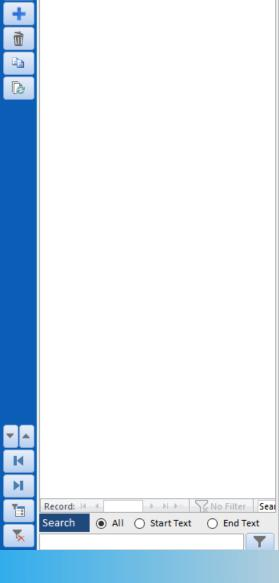
 Image: Dashboard
 Image: Sale Taxes
 Ima

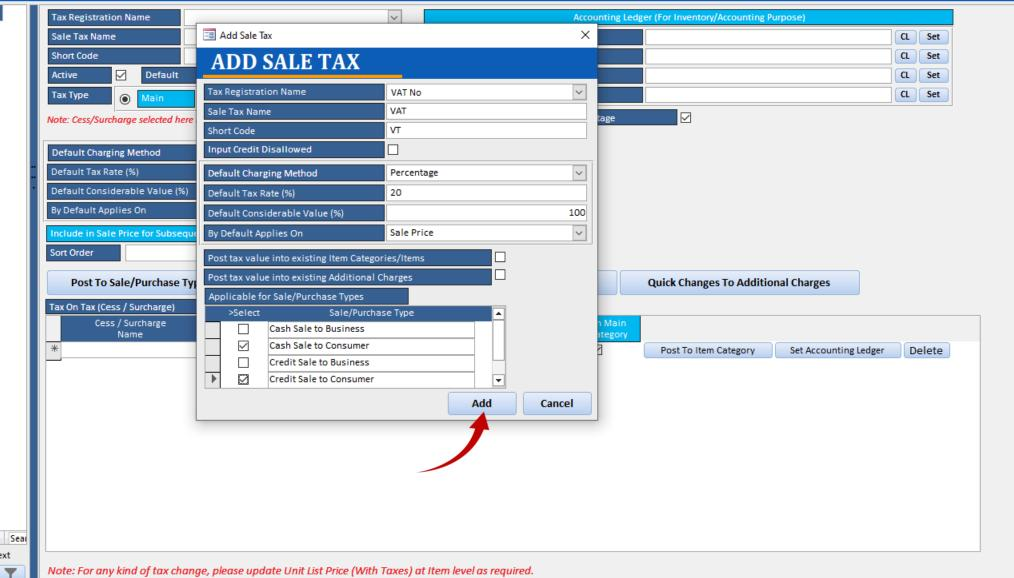
## SALE TAXES

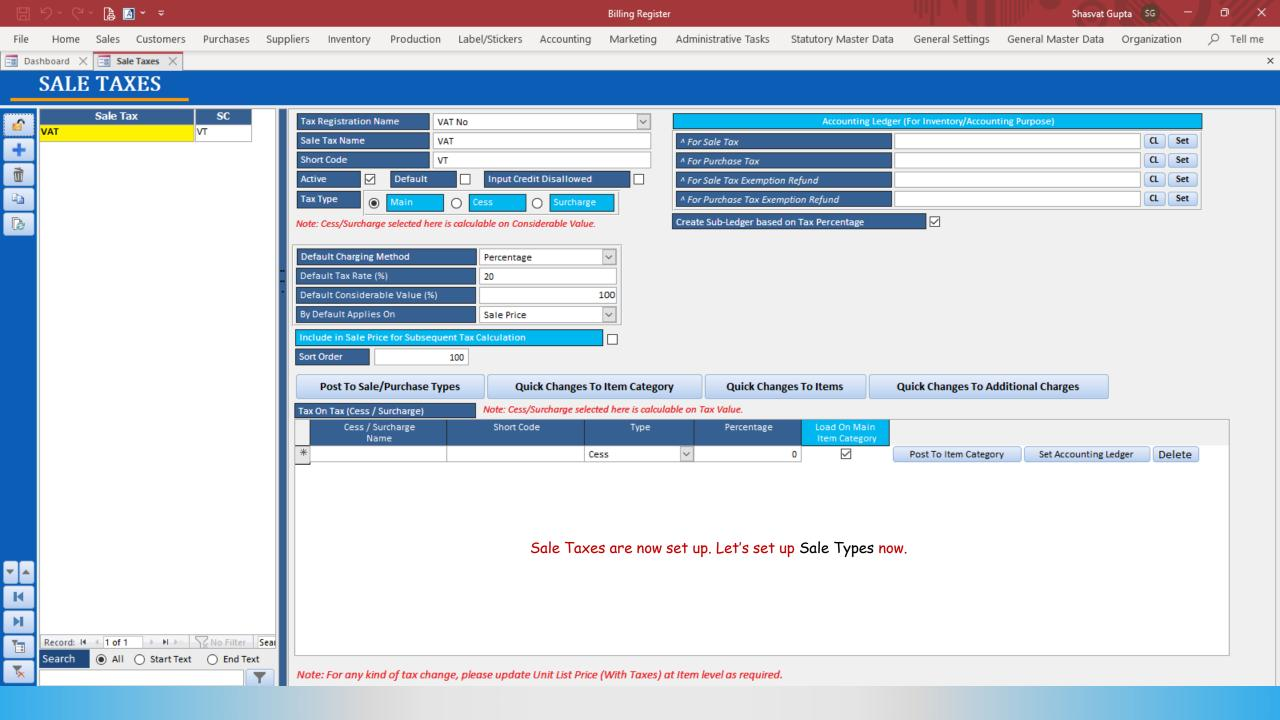
6

Sale Tax

SC







## SIGNIFICANCE OF SALE TYPES IN BILLING REGISTER

Sale Types form a very crucial component of Billing Register.

A Sale Type acts as a bridge between Sale Geography, Cash/Credit, Type of Customer, and Type of Sale Tax.

It combines multiple factors in determining invoice format, contents of the invoice, paper size of the invoice and taxes to be applied on a sale.

Hence, it is important that you set up Sale Types before using Billing Register to make a sale.

